

HEADTEACHER: Mr A.G. Neenan

Cross Lane, Great Barr, Birmingham, B43 6LN Tel: 0121 357 3216 Fax: 0121 358 5523

email: headteacher@holyname.sandwell.sch.uk

website: www.holynameprimary.co.uk

"With Jesus as our guide; we love, live and learn together."

WEEKLY HOMEWORK LETTER

YEAR GROUP 3 NO. 3 DATE: 20.04.20

FOCUS	TASK(S)	GUIDANCE	
ENGLISH	This week there will be 5 different activities to complete. Please use your homework book to complete these activities.	Complete daily activities in homework books, unless activity set in on www.purplemash.com	
	<u>Task One:</u> Use past tense verbs. Complete English Activity Sheet One by adding the correct past tense verb to the gaps in each sentence.	For <u>www.purplemash.com</u> activity, find work set in 2Dos.	
	Task Two: Reading Comprehension. Read 'Alien Hotel Chapter One' and then complete 'Chapter One – Quiz' 2Do on www.purplemash.com Task Three: Use fronted adverbials. Complete English Activity	Key Words: Verb – A word which describes what someone or something is doing. (For example, running,	
	Sheet Two by adding a fronted adverbial to the gaps in each sentence. Task Four: Finding synonyms and antonyms. Complete 'Synonyms and Antonyms' 2Do on www.purplemash.com Task Five: Write a diary entry about your day.	walking, cheering) Fronted Adverbial – A word, phrase or clause used at the start of a sentence to describe	
	Include: The date, 'Dear Diary,', the main things you have done, personal pronouns (e.g. I, me, my) adjectives to describe your feelings during the day and fronted adverbials. Write using past tense.	the action that follows. (For example, 'Quickly, the boy ran in the park.'	
		Synonym – A word that means the same as another. (For example, happy – ecstatic)	
		Antonym – A word that means the opposite to another. (For example, happy – sad)	
MATHS	This week there will be 5 different activities related to addition and subtraction to complete. Please complete one activity per day. Task One: Add mentally numbers with up to 3 digits and hundreds. Complete Maths Activity Sheet One. This should be completed using a counting on method. For example, 5 + 300 = 5, 105, 205, 305.	For https://www.mymaths.co.uk/activities, follow lesson to introduce the topic and then complete the activity. For subtraction: Remind children of poem 'More on the	
	Task Two: Add 3 digit numbers using the column method. Complete Maths Activity Sheet Two. This should be completed in homework book. Strategy: Start with the ones column when adding. Any carrying should be noted under the column.	floor, go next door.' When exchanging.	
	Task Three: Add 3 digit numbers using the column method. Complete https://www.mymaths.co.uk/ activity 'Introducing Column Addition.' Task Four: Subtract 3 digit numbers using the column method.		
	Complete Maths Activity Sheet Three. This should be completed in homework book. Strategy: Start with the ones column when subtracting. Task Five: Subtract 3 digit numbers using the column method.		

	Column Subtraction.'	
	There will also be 5 sessions on https://play.ttrockstars.com	
	Please log in each day and complete one session.	
R.E.	Use www.biblegateway.com to read the Last Supper (Mark	
	14:12-26) story	
	(https://www.biblegateway.com/passage/?search=Mark%2014&v	
	ersion=NIV) or watch The Story of Easter (The Last Supper)	
	https://www.youtube.com/watch?v=SigoALSS1R8	
	Then, draw a picture of Jesus and the disciples sharing the Last	
	Supper. Think about the word Jesus says during the meal ("This	
	is my body, broken for you" and "This is my blood poured out for	
	you.") Add these words to your artwork.	
RESEARCH	Geography: Sustainability	You can also watch the
	Research question: How do solar panels work?	following video "How Does
	Use	Solar Energy Work?" to help
	https://www.ducksters.com/science/environment/solar_power.ph	you
	p to research how solar panels work and what energy they create	https://www.youtube.com/watc
	for us. Using your homework book, create a fact file explaining	h?v=HciKU63dLtA
	how solar panels work. You could use 'How do solar panels	
	work?' as your title. You should include: What is solar power?	
	Renewable Energy, how do solar panels work? Where should	
	solar panels be used? and Fun Facts about Solar Power.	

ı	

Name



Green Pirates

I can use the past tense of verbs.



Write in the blank space the past tense of the verb provided.

Day 4 - Sunday 4th April

Today the storm(damage) the ship.

(snap) (rip) right down the middle. The rigging The mainsail and Egg(hide) in my boiled egg! Mister P(hide) in my cabin all day.

What else happened to the ship in the storm? Write your own sentences in the past tense.

Extension

Read through the passage and underline all the past tense verbs

Year 3 · Term 1



Fronted Adverbials to Show Manner

Fronted adverbials can also be added to sentences to describe manner. They explain to the reader how something happens. They can be a single word or a phrase. For example:

Without a sound, the boy entered the room.

The fronted adverbial in this sentence is 'Without a sound' because it tells the reader how the boy entered the room. Use the words and phrases in the word bank to complete the sentences below with a fronted adverbial for manner (to show how it happened).

	-
1	, the girl ran through the park.
2	, the sun disappeared and it began to rain.
3	, Jack and Sarah entered the haunted house.
4	, the fish swam away from the terrifying shark.
5	, the frog jumped from lily pad to lily pad.
6	, the knight fought the mighty dragon.
7	, the witch cast a magical spell.
8	, Hamsa opened his birthday present.

- · With a smile
- Suddenly
- With a wave of her wand
- Like lightning

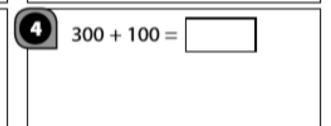
- Fearfully
- With great courage
- Like an acrobat
- Nervously

Add numbers with up to 3 digits and hundreds, mentally

SECTION A

0	5 + 100 =	

3	54 + 100 =

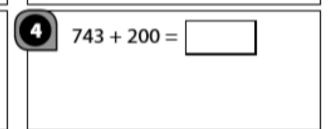


SECTION B

0	460 -	- 200 =	

2	= 100 + 474
1	

3	306 + 400 =	



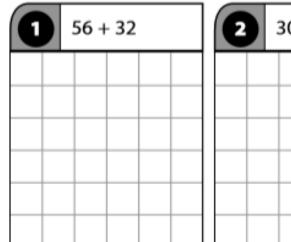
SECTION C

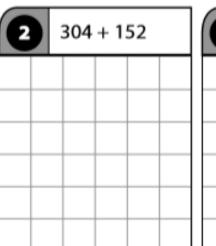
(4)	500 + 703 =	

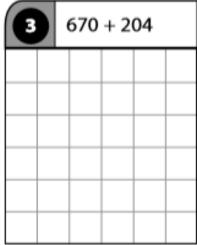
Add numbers with up to 3 digits

UNIT 1 ADDITION & SUBTRACTION ADDITION

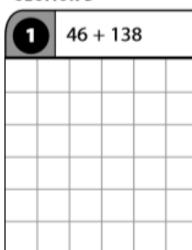
SECTION A

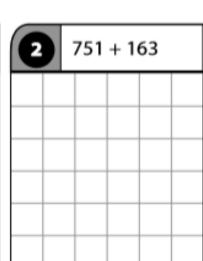







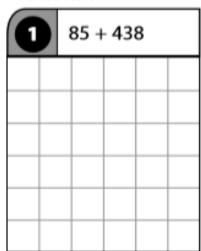
SECTION B

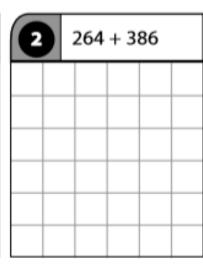


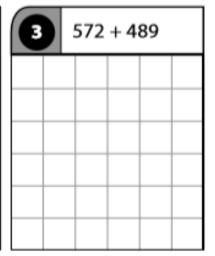




SECTION C



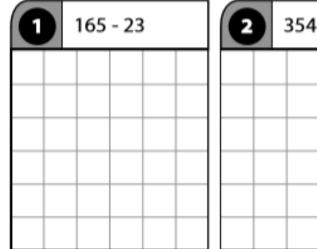


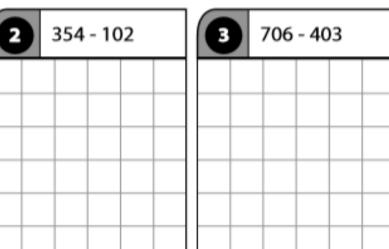


Subtract numbers with up to 3 digits

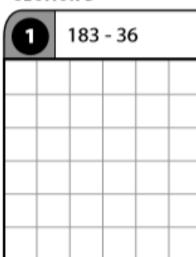
UNIT 1 ADDITION & SUBTRACTION SUBTRACTION

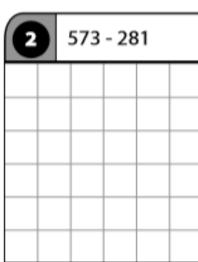
SECTION A

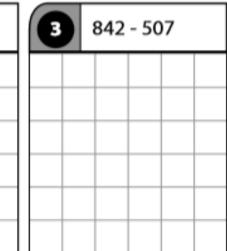




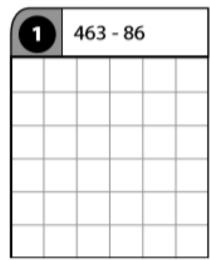
SECTION B

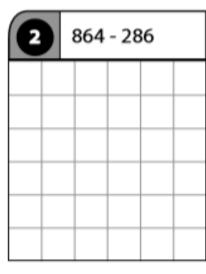






SECTION C





3 672 - 389					